



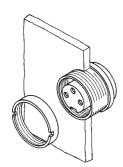
Circular connectors with threaded joint M16 acc. to IEC 61076-2-106, IP40/IP68

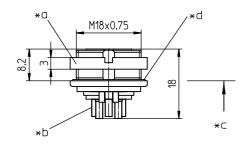


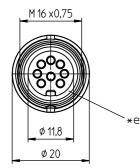
SWUM<sup>™</sup> chassis socket acc. to IEC 61076-2-106 and AISG specification, IP68/67, with threaded joint and solder terminals, for back side mounting

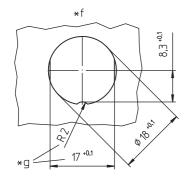












#### **Environmental conditions**

Temperature range	-40 °C/+85 °C	
Materials		

Insulating body	PA, V-2 according to UL94	
Contact bush	CuZn, silver-plated and flash gold- plated	
Housing	Zn diecast, pre-copper and nickel- plated	
Ring screw	CuZn, nickel-plated	
Seal	CR (flat), NBR (O-ring)	

#### Mechanical data

Insertion force/contact	≤ 5.0 N <sup>1</sup>	
Withdrawal force/contact	≥ 1.2 N <sup>1</sup>	
Tightening torque connector	1-3 Nm	
Tightening torque nut	1-3 Nm	
Protection class	IP68/67 <sup>2</sup>	
<sup>1</sup> measured with a polished steel pin, nominal thickness 1.5 mm		

 $^{\rm 2}$  according to IEC 60529/DIN EN 60529

IP68: sealed in locked position; pair of appropriate connectors in locked position is sealed against ingress of dust and moisture.

IP67: sealed when unmated (SWUM™); no dust or moisture can ingress into the inside of the device through an unmated connector accidentially left unprotected. IPX8 requirements under agreement between user and manufacturer

## Connectable conductors for solder area

≤ 0.75 mm<sup>2</sup> (AWG 20)

## Electrical data (at Tamb 20 °C)

Contact resistance	≤ 5 mΩ
Rated current	5 A (Tamb 40 °C)
Rated voltage	100 V (with pollution degree 1) 32 V (with pollution degree 2)
Rated impulse voltage	500 V
Material group	II (IEC)/1 (UL) (400 ≤ CTI < 600)
Overvoltage category	1
Insulation resistance	> 100 MΩ





# Pin configurations, solder side view



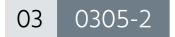
- \*a nut enclosed separately
- \*b cup-shaped solder terminal
- \*c mounting direction
- \*d O-ring gasket
- \*e flat gasket
- \*f port in mounting plate
- \*g anti-rotation, alternative execution

## Associated products

Counterparts		
C <sup>*</sup> 0331	C <sup>*</sup> 0332	C 0332-1
C 033200	C <sup>*</sup> 0365	C 036500
Weitere Produkte auf Anfrage	Weitere Produkte auf Anfrage	
Accessories		
🗗 0322 C 16	C <sup>*</sup> 0381	C 038199
C 0384	C 0385	C 038799
Llarmaccing a guing man		

Harnessing equipment ☑ ZMS 20





Designation	Pole Number	PU (Pieces)	MDQ (Pieces)
0305-2 06	6	50	100
0305-2 06-1	6	50	100
0305-2 08-1	8	50	100

Packaging: in a cardboard box