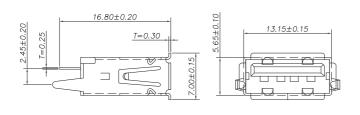
24 2410 11

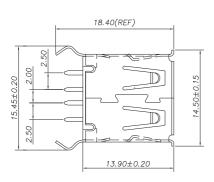
# USB and IEEE 1394 connectors

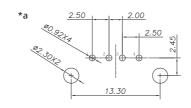


USB 2.0 chassis socket type A, upright version, for printed circuit boards

1 of 3 05/2023







\*a printed circuit board layout, components side view

#### **Environmental conditions**

Temperature range -45 °C/+85 °C

#### Materials

Insulating body PBT, V-0 according to UL94
Contact spring CuZn, gold-plated
Housing Steel, nickel-plated

#### Mechanical data

Mating cycles 1500 Insertion force  $\leq$  35 N Withdrawal force  $\geq$  10 N

# Electrical data (at Tamb 20 °C)

 Contact resistance
 ≤ 30 mΩ

 Rated current
 ≤ 1.5 A

 Rated voltage
 30 V DC

 Rated impulse voltage
 500 V/60 s

 Insulation resistance
 ≥ 1 GΩ

## Associated products

Counterparts

 Z 2410 07
 Z 2410 08
 Z 2480

**₫** 2482

2 of 3 05/2023



24 2410 11

Designation	Pole Number	PU (Pieces)	MDQ (Pieces)
2410 11	4	100	500

## Packaging:

in a tray

3 of 3 05/2023