



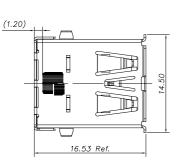
# USB and IEEE 1394 connectors

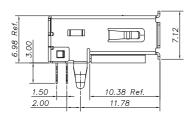


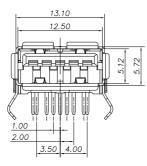
USB 3.0 chassis socket type A, angular version, for printed circuit boards



## 2420 01 24







#### **Environmental conditions**

Temperature range	-55 °C/+85 °C
Materials	
Insulating body Contact spring Housing	PBT GF, V-0 according to UL94 CuSn, pre-nickel and gold-plated CuZn, nickel-plated
Mechanical data	
Mating cycles	5000

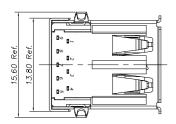
Mating cycles	5000
Insertion force	≤ 35 N
Withdrawal force	≥ 10 N

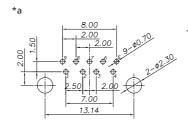
## Electrical data (at Tamb 20 °C)

Contact resistance	≤ 30 mΩ
Rated current	≤ 1,5 A
Rated voltage	≤ 100 V AC
Rated impulse voltage	100 V
Insulation resistance	≥1GΩ

### Associated products

Counterparts		
<b>Z</b> 2410 07	2410 08	2480
☑ 2482		





printed circuit board layout, components side view \*a





Designation	Pole Number	PU (Pieces)	MDQ (Pieces)
2420 01	9	100	400

Packaging:

in a tray